



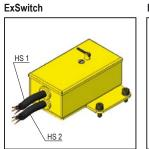
ExSwitch Auxiliary switch, retrofit

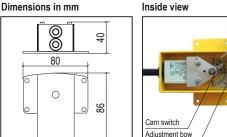
2 potential free contacts, adjustable on site, adaptable to **ExMax** actuators size S and M

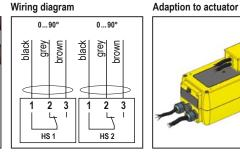
Туре	Technical data	Installation area
ExSwitch	Explosion proof, auxiliary switch with 2 adjustable contacts, potential free	Zone 1, 2, 21, 22
CT	Housing with seawater resistant coating	

Technical data

Product views









Description

ExSwitch is an adaptable auxiliary switch for use in hazardous areas. It indicates end and interim position.

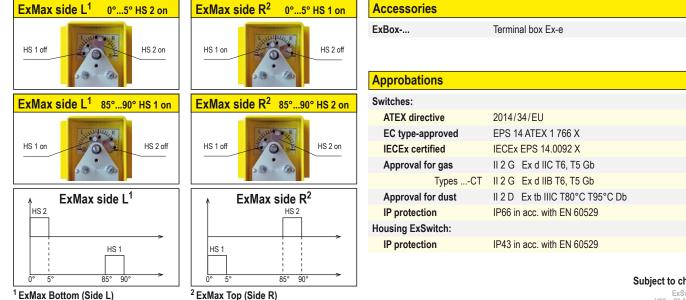
ExSwitch has 2 potential free contacts installed in a housing. Both contacts can be adjusted separately, even during operation.

ExSwitch fits on any ExMax actuator size S and M and can be mounted directly on the actuator's shaft. ExSwitch is delivered with a cable of approx. 1 m. For electrical connection inside hazardous areas, an Ex-e terminal box is required (see accessories ExBox).

Mounting and adjustment

- 1. Put the mechnical linkage into the squared connection of the actuator.
- 2. Mount the ExSwitch to the actuator and fix it with the 4 screws.
- 3. Wire the actuator (Ex-e terminal box required !).
- 4. Drive actuator to lower end position.
- 5. Open the ExSwitch and adjust each switch with the adjustment bow. You have to open the screw to turn the cam switch, afterwards tighten the screw.
- 6. Make a mechanical check that the switches are working in the required position.
- 7. Lock the enclosure.

Adaption to actuator	direct mounting to the actuator	
Function	2 auxiliary switches with potential free contacts	
Max. current	24 VAC/DC / 3 A - 250 VAC / 0.25 A	
	min. 5 V / 4 mA	
Mechanical life	2 × 10 ⁶ switch cycles	
Cable connection	1 cable for each switch, approx. 1 m cable length,	
	3 × 0,75 mm², cable diameter ~ Ø 7,2 mm	
Ambient temperature	−40+60 °C	
Accuracy	< 5°	
Switch hysteresis	approx. 5 %	
Housing material	Steel, painted	
Housing material switches	Plastic, Thermoplast	
Material switch contact	Silver, gold-plated	
Delivery	ExSwitch, squared connection (mechanical linkage to	
	ExMax actuators), 4 screws, 1 adjustment bow for	
	adjustment of switching position, position indicator	



Subject to change!

ExSwitch_en V02 – 25-May-2023

Schischek GmbH Germany, Muehlsteig 45, Gewerbegebiet Sued 5, 90579 Langenzenn, Tel. +49 9101 9081-0, Fax +49 9101 9081-77, E-Mail info@schischek.com

www.schischek.com